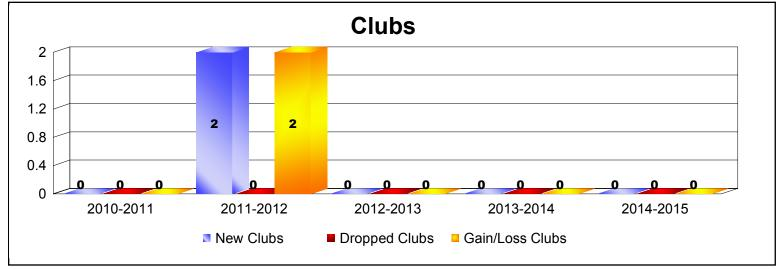
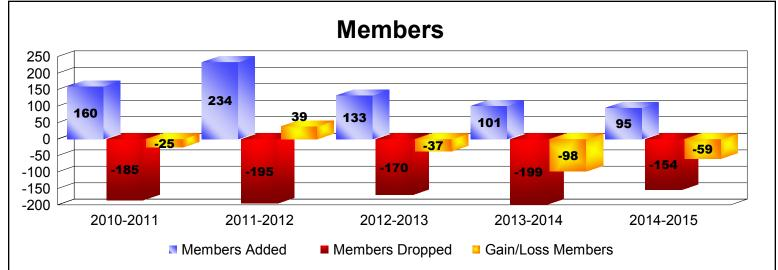
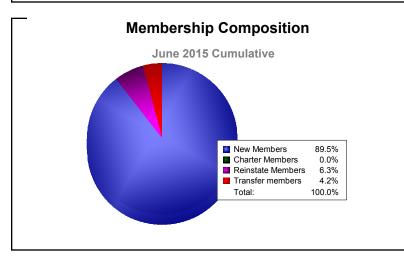
District 31 S

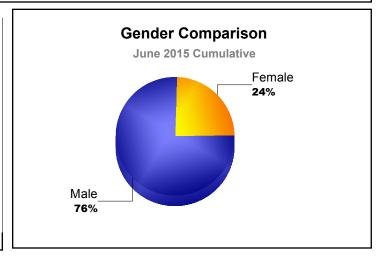
As of June 2015 Cumulative

Year	New Clubs	Dropped Clubs	Gain/ Loss Clubs	New Members	Charter Members	Reinstate Members	Transfer Members	Total Member Added	Total Members Dropped	Gain/ Loss Members
2010-2011	0	0	0	148	0	2	10	160	-185	-25
2011-2012	2	0	2	141	70	8	15	234	-195	39
2012-2013	0	0	0	94	5	26	8	133	-170	-37
2013-2014	0	0	0	83	0	11	7	101	-199	-98
2014-2015	0	0	0	85	0	6	4	95	-154	-59
Average	0	0	0	110	15	11	9	145	-181	-36









MBR0065 Page 1 of 1 7/23/2015 9:11:29AM